Manage Worklog Type Scheme

Worklog Type Schemes page ...



List of Worklog Type Scheme

When accessing the Worklog Type Schemes page, all existing Worklog Type Schemes will be displayed.

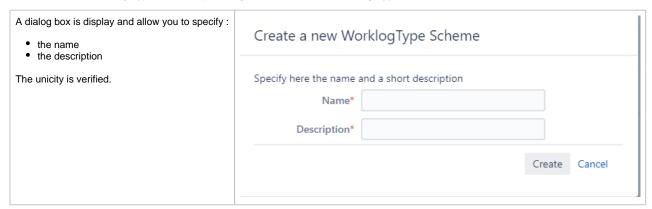
Worklog Type Schemes Add new Worlog Type Scheme Manage yours Worklog Type Schemes (Create, Delete, View, Configure) Schemes Scheme Projects Issue Types Configurations 4 WTS [Marketing] Any Sub Task Issue Type → WTS [Marketing] Worklog Type applicable for Marketing Any Standard Issue Type → WTS [Marketing] 3 WTS [Software Development] Scrum Sample Project Fpic → WTC [Epic] Worklog Type applicable for Software Story → WTC [Story] Bogue → WTC [Support]

A Worklog Type Scheme is described by these below attributes ...

Columns	Description	
Id	The <i>Id</i> is auto-generated on creation. It is displayed in order to simplify potential action database side (for support reasons)	
Scheme	It displays 2 attributes of the <i>Worklog Type Scheme</i> . Its <i>name</i> (A good practice is to respect an unified nomenclature for all your configurations). a short <i>description</i>	
Projects	It lists all <i>projects</i> that are associated to this Worklog Types Scheme.	
Issue Types / Configurations	In this columns, are display the different associations between: • an Issue Type among any available Issue Types and • a previously created <i>Worklog Type Configuration</i> (see Manage Worklog Type Configurations).	

Create/Update a Worklog Type Scheme

You can create a Worklog Type Scheme by clicking on button Add new Worlog Type Scheme ...



The Worklog Type Scheme is created empty ...

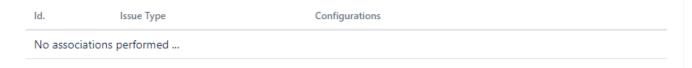
Configure a Worklog Type Scheme

By accessing the menu *Configure* ...



Associations between Issue Type and Worklog Type Configuration for WTS [Test] ...

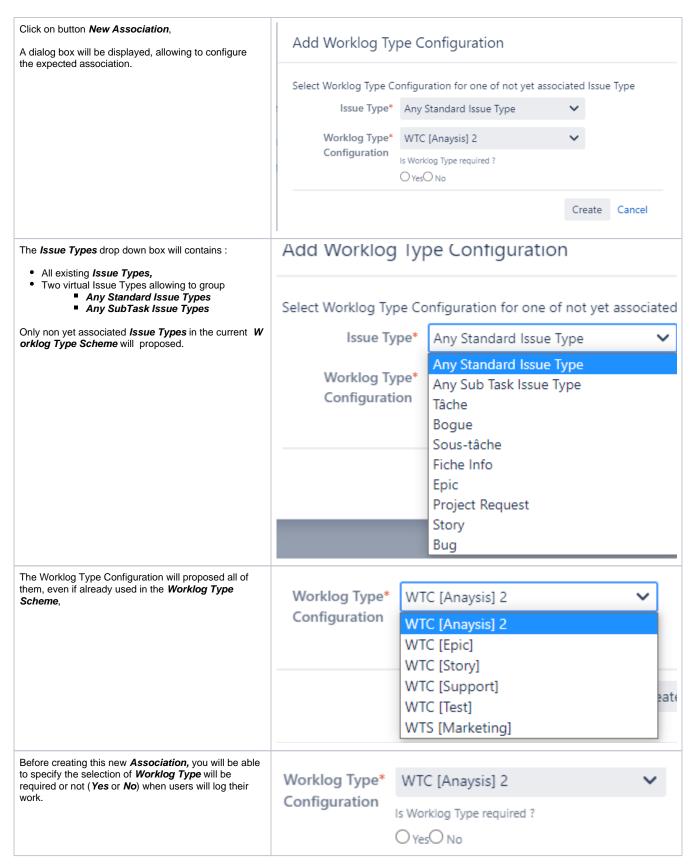
For each association, you can specify if the Worklog Type will required.



... where you able to create new Entities.

Create a Worklog Type Scheme Entity

This Scheme Entity represents an Association between a Issue Type and a Worklog Type Configuration. You can process as follow



When created, the Association will be listed in the Worklog Type Scheme Entities page ...

Worklog Type Scheme Entities

This scheme can be shared by one or more projects.

You can associate a Worklog Type Configuration

- with a specific Issue type.
- with any Standard Issue Type or any Sub-Task Issue Type.

For each association, you can specify if the Worklog Type will required.

Associations between Issue Type and Worklog Type Configuration for WTS [Test] ...

ld.	Issue Type	Configurations
36	Any Standard Issue Type	WTC [Anaysis] 2 (*)

The Association where the Worklog Type will be required are marked with "(*)".

Delete a Worklog Type Scheme Entity

A Worklog Type Scheme Entity can be deleted from the Worklog Type Sheme without any check.

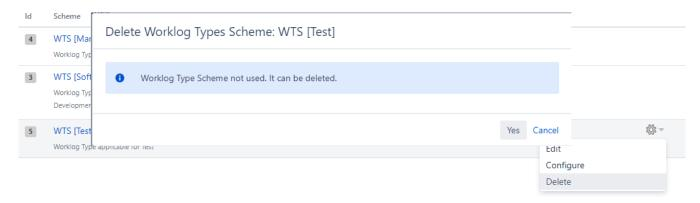


When the Association is deleted:

- the of rules for displaying applicable Worklog Types will be changed,
- The Worklog Types previous qualified will be unchanged until the Worklog is edited.

Delete a Worklog Type Scheme

A Worklog Type Scheme can be deleted without any check.



When a Worklog Type Scheme is deleted:

- The Projects associated with this Scheme are no more able to e is not yet a check of the usage ... (The enhancement is in the backlog!)
- The Worklog Types previously qualified will be unchanged until the Worklog is edited.
- Manage Worklog Type Configurations
- Manage Worklog Type Scheme
- Manage Worklog Types
- Worklog Types



New Association